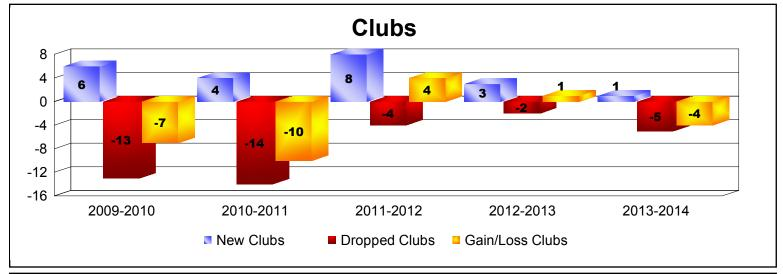
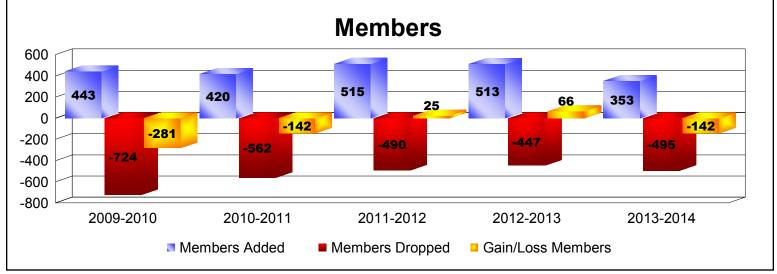
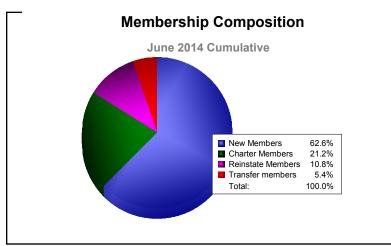
District 306 C2

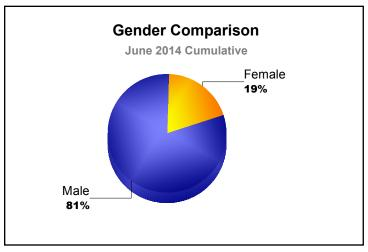
As of June 2014 Cumulative

Year	New Clubs	Dropped Clubs	Gain/ Loss Clubs	New Members	Charter Members	Reinstate Members	Transfer Members	Total Member Added	Total Members Dropped	Gain/ Loss Members
2009-2010	6	-13	-7	165	134	137	7	443	-724	-281
2010-2011	4	-14	-10	266	85	66	3	420	-562	-142
2011-2012	8	-4	4	145	247	107	16	515	-490	25
2012-2013	3	-2	1	252	88	166	7	513	-447	66
2013-2014	1	-5	-4	221	75	38	19	353	-495	-142
Average	4	-8	-3	210	126	103	10	449	-544	-95









MBR0065 Page 1 of 1 9/2/2014 12:31:02PM